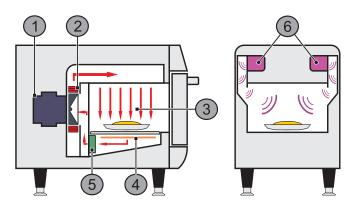


Project .	
Item No.	
Quantity	

Rocket Express Speed Oven





- Blower Motor
- 2. Impingement Heater
- 3. Impinged Air
- 4. IR heater
- 5. Catalytic Converter
- 6. Magnetrons

PERFORMANCE

 The Rocket Express rapid cook oven utilizes a combination of convection heat, high speed impinged air, bottom infrared, and precision microwave to reduce cook times by more than 80% with chef-quality results. Rocket Express ovens are equipped with a removable catalytic converter, which break down grease-laden vapors allowing for ventless operation.

FEATURES

- Up to 80 recipes with 6 steps each
- USB port to upload/download recipes
- Easy to clean
- Adjustable temperature from 86F (30C) to 530F (276C)
- User Friendly Interface
- Cool to the touch exterior
- · Certified ventless with easy removable catalytic converter
- · Variable-speed impingement airflow
- Independently controlled top and bottom heaters
- Ventless side panels allow for zero side clearance installation
- Allows the use of metal pans
- Constructed from AISI430 (exterior) and AISI304 (interior) Stainless Steel
- Manual mode for on-the-fly cooking
- Warranty 1 year parts and labor

INCLUDED ACCESSORIES

- Aluminum Paddle;
- · Combination Speed Grill;
- Teflon Cooking Basket;
- · USB Flash Drive.

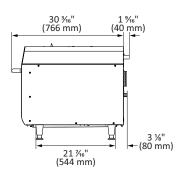
AVAILABLE ACCESSORIES

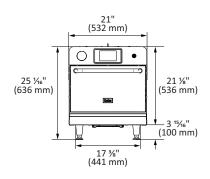
- Oven Cleaner;
- Oven Protector.

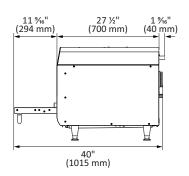




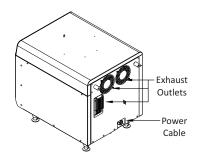
PRODUCT DIMENSIONS

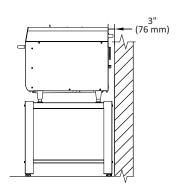


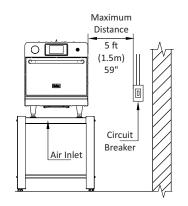




INSTALLATION







ELECTRICAL SPECIFICATIONS

Ensure that the electrical characteristics of the building network are in accordance with the technical specifications located on the data badge located on rear panel of the unit. The outlet should be located no more than 5ft / 1.5m away from the unit.

This plug must be connected to a properly installed and grounded outlet. In the event of an electrical short, properly grounding the unit reduces the risk of electrical shock by grounding the electrical current.

The building electrical is the customer's responsibility.

Region	Voltage (V)	Phases	Freq. (Hz)	Power (kW)	Breaker (A)	Cable	Socket	
USA	208	Single	60	6.2	30	3x10AWG	NEMA	٩٠
USA	240	Sirigie		7.2			6-30	
Canada	208	Single	60	6.2	30	3x10AWG	NEMA	۰
Carlaua	240	Sirigle	60	7.2	30		SX TUAVVG	6-30

GENERAL INSTRUCTIONS

The oven must be installed on a base or counter that supports the weight of the unit (approximately 194 lbs. / 88 kg)

For proper ventilation, a minimum space of 3" (76mm) between the rear of the oven and the wall is required.

Do not block the air inlets and exhaust outlets located on the bottom and rear of the oven.

It is not recommended for the unit to be positioned near stoves, deep fryers, hot plates and other equipment that releases fat, fumes and heat.

The oven must be installed at a leveled and ventilated location.

Improper installation may void the equipment warranty.

0" 0mm

DIMENSIONS

Wall Clearance

Rocket Express	Product Dimensions				Boxed Product Dimensions				
	Height	Width	Depth	Weight	Height	Width	Depth	Weight	
Ехрісоо	25 1/16" 636mm	21" 532mm	31 ¾" 806mm	194lbs 88kg	31 ½" 800mm	22" 560mm	33 %" 860mm	242lb 110kg	
Chamber	Capacity		Height		Width		Depth		
Dimensions	0.74 cu.ft 21L		5 ¾" 146mm		15 ½" 394mm		14 ½" 362mm		
\A/eII	Left Side			Ва		Right Side			

3" 76mm 0" 0mm