Pressure Steamers

Cleveland

2 OR 3 COMPARTMENTS DIRECT STEAM, OPEN STAND PEDESTAL BASE OR WALL MOUNTED

Project
Item
tem
Quantity
FCSI Section 11400
Approved
Date

Models

2 Compartments
• PDL-2

3 Compartments

• PDL-3



Short Form Specifications

Shall be _____ Compartments, CLEVELAND, Pressure Steamer, Model PD-_____ , for Direct Steam operation,; _____ volts, single phase. Each Cooking Compartment equipped with: 60 Minute Timer; Pressure Safety Valve; Heavy-duty, free floating Door with Safety Interlock; and synchronous operating Steam Inlet and Exhaust/Drain Valves. Compartments are mounted to a Low Cabinet type base or Wall Mounted

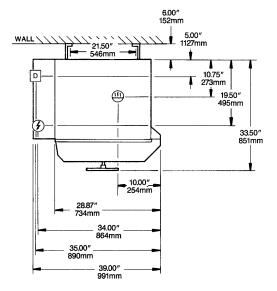
Standard Features

- 5 psi Operating Pressure in cooking compartments
- Mechanical interlock prevents unlatching door while compartment is pressurized
- Timers, one per compartment, are mechanical style with audible signal
- Thermostatic Trap vents cooking compartment automatically
- Steam Inlet Valves and Exhaust Valves interlocked for synchronous action
- 8 psi Compartment Safety Valve
- Capacity per compartment for eight, 12" x 20" x 2 1/2" deep Cafeteria Pans, or four, 18" x 26" Bun Pans
- Heavy Duty, free floating, cast aluminum compartment doors
- Compartment Door Hinges have adjustable hinge pins and selflubricating bushings
- Door Gasket replaceable without tools
- Pressure Gauge for compartment Operating Pressure
- Compartment Slide Racks are removable without tools, for easy cleaning
- Type 430 Stainless Steel: external enclosure, Table Top and eight gauge plate cooking compartments
- Moisture Separator for incoming steam
- Pressure Reducing Valve for 12 to 50 psi steam supply pressure
- · 6" Adjustable Legs with flanged feet

Options & Accessories

- Second Pressure Reducing Valve for 50 to 120 psi supply pressure (PRV)
- Special Compartment Slide Racks
- 12" x 20" Cafeteria Pans 1", 2 1/2", 4" or 6" deep
- Intermediate Pull-Out Shelf (POS)

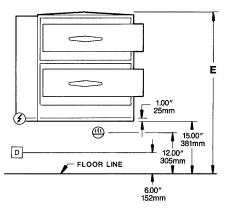
Note: Clean, non toxic, uncontaminated steam is required for all "Direct Steam" steamers

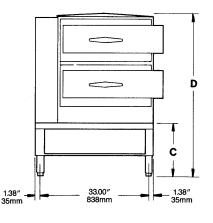


COMPARTMENT HAS CAPACITY FOR:

Eight, 12" x 20" x 2 1/2" Cafeteria Pans or Six, 12" x 20" x 4" Cafeteria Pans or Four, 12" x 20" x 6" Cafeteria Pans or Four, 18" x 26" **Bun Pans**

WATER QUALITY REQUIREMENTS (Boilers, Generators)						
TTDS:	50-250 ppm					
Hardness:	50 - 200 mm (3 - 12 gpg)					
pH value:	7.0 - 8.5					
CL (Chloride):	max 50 ppm					
Cl2 (free chlorine):	max 0.1 ppm					
SiO2 (silica):	max 13 ppm					
NH2Cl: (mono-chloramine)	max 0.1 ppm					
Total Alkalinity:	50 - 100 ppm					





STEAM (11)	ELECTRIC (3)	DRAINAGE D	CLEARANCE
Steam supply piping:	115V-1 Phase		
•¾" IPS minimum line. 12 to 45 psi required.	Units with Auto Timers use 25 watts per		
 For pressures above 45 to 120 psi, an 	compartment		
additional Pressure			
Reducing Valve must be specified.			

		A	В	С	D	E
2 Compartments	IN mm	23.44 595	57.06 1449	22.00 559	55.63 1412	
3 Compartments	IN mm	19.44 494	63.06 1602	18.00 457	61.63 1565	59.00 1499

Pressure Steamers

NOTES:
"DO NOT CONNECT TO GFI OUTLET. CLEVELAND RANGE RECOMMENDS GAS FIRED 120 VOLT STEAMERS BE HARD WIRED DIRECTLY TO ELECTRICAL SYSTEM.

Cleveland Range reserves right of design improvement or modification, as warranted.

Many regional, state and local codes exist and it is the responsibility of the owner and installer to comply with the codes.

Cleveland Range equipment is built to comply with applicable standards for manufacturers. Included among those approval agencies are ASME/N. Bd, NSF and CSA (AGA, CGA).

Cleveland Range reserves right of design improvement or modification, as warranted.

(NOT TO SCALE)