

Combi oven

Project ______ Item _____ Quantity ____ FCSI section _____ Approval _____ Date _____

Convotherm mini easyTouch



6.10

6 shelves GN 1/1

- Electric
- Injection/Spritzer
- Right-hinged door

Key features

- Cooking methods: Steam, Combi-steam, Convection, Rethermalization
- Extra functions:
 - Crisp&Tasty 3 moisture-removal settings
 - HumidityPro 3 humidity settings
 - BakePro 3 levels of traditional baking
- Reduced fan speed and auto-reverse mode
- easyTouch 7" TFT HiRes glass touch display (capacitive)
- ConvoClean+ system, fully automatic cleaning system with three intensity levels and Express mode
- Safe Cool Down function before cleaning
- HygieniCare
- WiFi and Ethernet interface (LAN)
- USB port integrated in the control panel
- TriColor indicator ring indicates the current operating status
- Steam generated by injecting water into the cooking chamber
- Right-hinged appliance door with sure-shut function

Standard features

- Cooking methods:
 - $\circ\quad$ Steam (30-130°C) with guaranteed steam saturation
 - \circ Combi-steam (30-250 °C) with automatic moisture control
 - O Convection (30-250 °C) with optimized heat transfer
 - Regenerating function
- Operation of easyTouch user interface:
 - o 7" TFT HiRes glass touch display (capacitive)
 - Smooth-action, quick-reacting scrolling function
- Climate Management
 - o HumidityPro
 - Crisp&Tasty
- Quality Management
 - Airflow Management
 - BakePro
 - Multi-point core temperature probe
 - O Preheat and cool down function
- Cleaning Management
 - ConvoClean+ fully automatic cleaning system with 3 intensity levels, with a Clean and Care Booster
 - o 10-minute Express cleaning
 - 2-minute QuickRinse (rinse with water)
 - o Safe Cool Down function before cleaning (when door is closed)
 - Cleaning profiles can be set individually as favourites
 - Cleaning calendar
- HygieniCare
 - O Hygienic handles (door and hand-shower handles)
 - Hygienic Steam function
 - Hygienic touch film

Standard features

- Production Management
 - Automatic cooking with Press&Go with up to 399 profiles
 - Integrated cookbook with 7 different categories
 - TrayTimer load management for different products at the same time (manual mode)
 - TrayView Load management for automatic cooking of different products using Press&Go
 - Favorites management
 - HACCP data storage
 - WiFi and Ethernet interface (LAN)
 - ecoCooking energy-save function
 - O Low-temperature cooking / Delta-T cooking
 - Cook&Hold cook and hold in one process
 - Auto Start
 - Add steam
 - Regenerate flexible multi-mode rethermalization function with preselect
 - Flexible shelf spacing
 - Automatic moisture removal (for optional activation)
 - Automatic cooling during cooking and baking (for optional activation)

(6





Options

Accessories

Convotherm mini easyTouch

• 6.10

6 shelves GN 1/1

- Electric
- Injection/Spritzer
- Right-hinged door



Key features

- Cooking methods: Steam, Combi-steam, Convection, Rethermalization
- Extra functions:
 - Crisp&Tasty 3 moisture-removal settings
 - HumidityPro 3 humidity settings
 - BakePro 3 levels of traditional baking
- Reduced fan speed and auto-reverse mode
- easyTouch 7" TFT HiRes glass touch display (capacitive)
- ConvoClean+ system, fully automatic cleaning system with three intensity levels and Express mode
- Safe Cool Down function before cleaning
- HygieniCare
- WiFi and Ethernet interface (LAN)
- USB port integrated in the control panel
- TriColor indicator ring indicates the current operating status
- Steam generated by injecting water into the cooking chamber
- Right-hinged appliance door with sure-shut function

Options

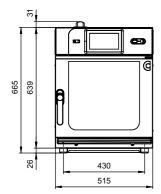
- Available with a black finish
- Left-hinged appliance door
- Marine version
- mini mobil with built-in water and wastewater drawers; no fixed water supply connection required (see separate data sheet)
- Available in various voltages
- Safety door latch (with sure-shut function and venting position)

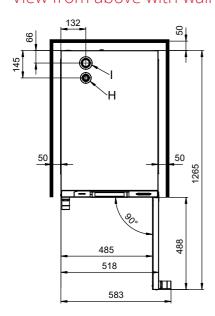
Accessories

- Hand shower with infinitely variable flow adjustment
- KitchenConnect®
- ConvoVent mini condensation hood
- mini Condensation Hood Pro (also available with a black finish)
- Stands in various sizes and designs
- Stacking kits (on feet or casters, with compartment for cleaning agent canister)
- Care products for the ConvoClean system fully automatic cleaning system
- Cleaning-agent drawer
- Wall holder

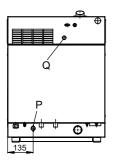


Front view

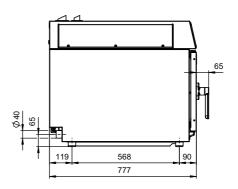




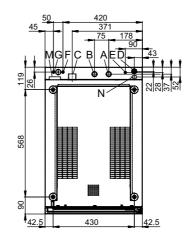
Rear view



Side view



View from above with wall clearances Connection points



- A Water-supply connection (for water injection)
- B Water-supply connection (for cleaning)
- C Drain connection DN 40
- D Electrical connection
- E Equipotential bonding
- F Rinse-aid connection
- G Cleaning-agent connection
- H Air vent \emptyset 30mm
- l Dry air intake ∅ 43mm
- M Safety overflow 60mmx20mm
- N RJ45 Ethernet port
- P mini Condensation Hood Pro optional
- Q Safety thermostat reset



Dimensions and weights

Loading

Electrical supply

Dimensions and weights

Dimensions including packaging Width x Height x Depth	580 x 850 x 910 mm
Weight	
Empty weight without packaging	55 kg
Weight of packaging	13 kg
Safety clearances*	
Rear	50 mm
Right	50 mm
Left (larger gap recommended for ser	vicing) 50 mm
Top**	500 mm

- * Minimum distance from heat sources: 500 mm.
- ** Depends on type of air ventilation system and nature of ceiling.

Loading capacity

Max. number of food containers		
GN 1/1 depth 40 mm	6	
GN 1/1 depth 65 mm	4	
Plates max. Ø 26 cm,	8	
Maximum loading weight		
GN 1/1, per combi oven	20 kg	
GN 1/1, per shelf level	5 kg	

Electrical supply

3N~ 400V 50/60Hz (3/N/PE)	
Rated power consumption	7.1 kW
Convection power	6.8 kW @ 230V
Motor power	0.25 kW
Rated current	14.8 A
Fuse rating	16A
Recommended conductor cross-section	5G2.5
3~ 230V 50/60Hz (3/PE)	
Rated power consumption	7.1 kW
Convection power	6.8 kW @ 230V
Motor power	0.25 kW
Rated current	28.5 A
Fuse rating	35 A
Recommended conductor cross-section	4G4
3~ 200V 50/60Hz (3/PE)	
Rated power consumption	7.1 kW
Convection power	6.8 kW @ 200V
Motor power	0.25 kW
Rated current	21.1 A
Fuse rating	25 A
Recommended conductor cross-section	4G4



Water

Emissions

Water connection

Water supply

Shut-off device With EA (verifiable) check valve and

dirt filter

Water supply 2 x G 3/4", Fixed connection

recommended

300 - 600 kPa (3 - 6 bar)

Flow pressure, 200 - 600 kPa (2 - 6 bar)

without ConvoClean system

Flow pressure,

with ConvoClean system

Appliance drain

Drain version Fixed connection (recommended) or

funnel waste trap

DN 40 Type

Slope for drain pipe min. 5% (3°)

Water quality

Water-supply connection A* for water injection

Drinking water, typically soft water General requirements (install water treatment system if

necessary)

4 - 7 °dh / 70 - 125 ppm / General hardness

7 - 13 °TH / 5 - 9 °e

Water connection B* for cleaning

General Drinking water, typically hard water

requirements General hardness

4 - 20 °dh / 70 - 360 ppm / 7 - 35 °TH / 5 - 25 °e

Water-supply connections A, B*

pH value 6.5 - 8.5 Cl- (chloride) max. 60 mg/l Cl₂ (free chlorine) max. 0.2 mg/l SO₄²⁻ (sulphate) max. 150 mg/l max. 0.1 mg/l Fe (iron) SiO₂ (silicate) max. 13 [mg/l] NH₂Cl (monochloramine) max. 0.2 mg/l Temperature max. 40 °C min. 20 µS/cm Electrical conductivity

Water consumption

Max. water flow rate	0.5 l/min	
Ø Consumption for cooking	0 - 15 l/h	
Water-supply connection A*		

Water-supply connections A, B with ConvoClean system Ø Consumption for cooking** 0 - 20 l/h Max. water flow rate 10 l/min

PLEASE NOTE: See diagram of connection points, page 3.

Emissions

Dissipated heat*	
Latent heat	1330 kJ/h / 0.37 kW
Sensible heat	1450 kJ/h / 0.40 kW
Waste water temperature	max. 68 °C
Noise during operation	max. 60 dBA

^{*} The dissipated heat values were measured as per DIN 18873-1 "Methods for measuring the energy use of equipment for commercial kitchens — Part 1". The type and frequency of appliance usage are decisive for the specification of an air conditioning and ventilation system. These values can be higher than the values indicated for dissipated heat. Guide values can be found in the technical literature, e.g. in VDI 2052. Please consult your specialized design engineer for planning an air conditioning

and ventilation system.

^{*} See diagram of connection points, page 3.

^{*} Values for selecting the capacity of the water treatment system.

^{**} Including water used for cooling the wastewater.



ACCESSORIES

(Please refer to the Accessories brochure for detailed information)

Condensation hood ConvoVent mini

ectrical supply	/
Rated voltage	

1N~ 230V 50/60Hz

Rated power consumption 60 W Rated current 0.26 A Fuse rating 16 A

Dimensions excluding packaging

Width x Height x Depth 515 x 135 x 564 mm

Weight excluding packaging 15 kg Safety clearance above** 500 mm

Condensation hood mini Pro

1N~ 230V 50/60Hz Rated voltage 150 / 190 W Rated power consumption Rated current 0.7 / 0.8 A 16 A Fuse rating

Dimensions excluding packaging

Width x Height x Depth 520 x236 x 678 mm

Weight excluding packaging 28 kg Safety clearance above** 500 mm

Stacking kits

Stacking kit unit

Permitted combinations mini 6.10 on the bottom, mini 6.06

on top

mini 6.10 on the bottom, mini 6.10

on top

mini 10.10 on the bottom, mini 6.10

on top

Stacking kit unit with compartment for cleaning agent canister, on

casters

Permitted combinations mini 6.10 on the bottom, mini 6.10

Please observe the following points:

- This document is to be used solely for planning purposes.
- Please refer to the Installation manual for further technical data and guidance on installation and positioning.



3732872_01 ENG_GBR 07/22, © 2022 Welbilt. Continuous improvements to the product may mean changes to the specification are made without explicit mention

^{**} Depends on type of air ventilation system and nature of ceiling.

^{**} Depends on type of air ventilation system and nature of ceiling.