

# Combi steamer

Project
ltem
Quantity
FCSI section
Approval
Date

### Model

## Convotherm 4 easyTouch

- easyTouch
- 20 Shelves

- Gas
- Boiler
- Right-hinged door





## **Key features**

- ACS+ operating modes: Steam, combi-steam, hot air
- ACS+ extra functions:
  - Crisp&Tasty 5 moisture-removal settings
  - BakePro 5 levels of traditional baking
  - HumidityPro 5 humidity settings
  - Controllable fan 5 speed settings easyTouch 9" full-touch screen
- ConvoClean+ fully automatic cleaning system with eco, regular and express modes - with optional single-dose dispensing
- Ethernet interface (LAN)
- HygienicCare
- USB port integrated in the control panel
- TriColor indicator ring indicates the current operating status
- Steam generated by high-performance boiler outside the cooking chamber
- Right-hinged door

### Standard features

- ACS+ (Advanced Closed System +) operating modes:
  - Steam (86-266°F) with guaranteed steam saturation
  - Combi-steam (86-482°F) with automatic humidity adjustment
  - O Hot air (86-482°F) with optimized heat transfer
- HygienicCare food safety provided by antibacterial surfaces:
  - easyTouch control panel
  - Door handle and recoil hand shower
- easyTouch user interface:
  - 9" full-touch screen
  - Press&Go automatic cooking with guick-select buttons
  - TrayTimer oven-load management for different products at the same time
  - O Regenerate+ flexible multi-mode retherm function
  - ecoCooking energy-save function
  - Low-temperature cooking / Delta-T cooking
  - Ocok&Hold cook and hold in one process
  - 399 cooking profiles each containing up to 20 steps
  - On-screen help with topic-based video function
  - Start-time preset
- Multi-point core temperature probe
- Door handle with safety latch
- Integral preheat bridge
- Data storage for HACCP and pasteurization figures
- Preheat and cool down function

### **Options**

- Steam and vapor removal built-in condenser
- Disappearing door more space and added safety (see separate data sheet)
- Grill version with grease management
- Available in various voltages
- Sous-vide probe, external connection
- Core temperature probe, external connection

### Accessories

- ConvoLink HACCP and cooking-profile management PC software
- Signal tower indicates the operating status from a distance
- Banquet system (optionally as a package or individually): Plate loading trolley, loading trolley, thermal cover
- Cleaning products for the fully automatic ConvoClean+ cleaning system and the semi-automatic cleaning system



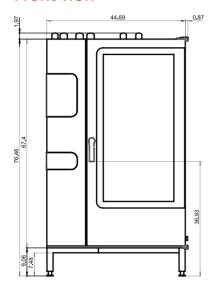


## **Dimensions**

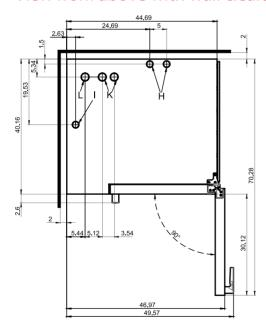
## Weights

### **Views**

### Front view



### View from above with wall clearances

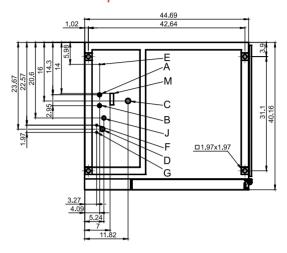


# Installation requirements

### Inclination

Max. absolute appliance inclination during max. 2° (3.4%) operation\*

## Connection positions



- A Water connections (for boiler)
- **B** Water connections (for cleaning, recoil hand shower)
- C Drain connection (2" I. D.)
- **D** Electrical connection
- E Electrical ground
- F Rinse-aid connection
- **G** Cleaning-agent connection
- **H** Air vent (2" I. D.)
- I Ventilation port
- J Gas connection
- **K** Exhaust outlet (cooking compartment heating element)
- M Safety overflow 3.2" x 1"

# Dimensions and weights

### **Dimensions including packaging**

Width x Height x Depth	55.5" x 84.7" x 46.1"
Weight	
Net weight without options* / accessories	864 lbs
Packaging weight	106 lbs
Safety clearances**	
Rear	2 "
Right	2 "
Left (18" clearance recommended for service	ce) 2 "
Top***	39"

<sup>\*</sup>Max. weight of options 22 lbs.

<sup>\*</sup>Adjustable appliance feet as standard.

<sup>\*\*</sup>Minimum clearance from heat sources: 20".

<sup>\*\*\*</sup>Depends on the type of exhaust system and the ceiling's characteristics.



# Capacity

# **Electrical specifications**

### Water

# Loading capacity

<b>3</b> , ,	
Max. number of food containers	
[Unit has 20 shelves, shelf spacing 2.68" max.]	
Steam table pans (12"x20"x1")	40
Steam table pans (12"x20"x2.5")	40
Full size wire racks (20"x26")	20
Full size sheet pans (18"x26")	20
Half size sheet pans (13"x18")	40
Frying baskets (12"x20")	40
Plates (optional plate rack)	98
Max. loading weight	
Per combi steamer	397 lbs
Per shelf	33 lbs

# **Electrical supply**

120V 1PH 60Hz
---------------

Rated power consumption	1.1 kW
Rated current	10.6 A
Power supply wire gauge	14 AWG
Conductor insulation rating	194°F

<sup>\*</sup>Prepared for connection to an energy optimizing system.

# Water connections

Water supply	
Water supply	Two 3/4" I. D. GHT-M (garden hose adapter). The appliance is designed for a permanent hookup to the water supply that uses a connecting hose with a minimum diameter of 1/2"
Flow pressure	22 - 87 PSI / 1.5 - 6 bar
Drain	
Drain version	Permanent hookup (recommended) or open pan or duct / channel
Туре	2" I. D. (comes elbow-shaped as standard)
Slope for drainpipe	min. 5% (3°)

# Water quality

Water connection A* for boiler,	
Water connection R* for cleaning, recoil hand shows	ei

	_
General requirements	Drinking water, typically untreated water
TDS	70 - 360 ppm
Hardness	70 - 360 ppm (4 - 21 gpg)
pH value	6.5 - 8.5
Cl <sup>-</sup> (chloride)	max. 60 ppm
Cl <sub>2</sub> (free chlorine)	max. 0.2 ppm
SO <sub>4</sub> <sup>2-</sup> (sulfate)	max. 150 ppm
Fe (iron)	max. 0.1 ppm
SiO <sub>2</sub> (silica)	max. 13 ppm
NH <sub>2</sub> CI (monochloramine)	max. 0.2 ppm
Temperature	max. 104 °F

<sup>\*</sup>See connection positions diagram, p. 2.

NOTICE: The owner/operator/purchaser must ensure that the water quality requirements are met. Otherwise the original equipment warranty is void.



## **Emissions**

## **Water consumption**

### Gas

### **Emissions**

Heat emission	
Latent	11563 BTU/h
Sensitive	14596 BTU/h
Drain temperature	max. 140°F / 60°C
Decibel rating	max. 70 dBA

# Water consumption

### Water connections A, B

Average consumption for cooking**	3.54 gph
Required flow rate	3.96 gpm

<sup>\*\*</sup>Incl. water required for cooling the wastewater.

NOTICE: See connection positions diagram, p. 2.

# Gas specifications

Type of gas	Natural gas, propane
Gas connection	3/4" NPT
Flow pressure	
Natural gas	5.5 - 14" WC
Propane	11 - 14" WC
Heat output	For Natural gas, propane
Convection burner	218400 BTU/h
Boiler burner	109200 BTU/h

#### Please note

- Please refer to the Installation manual for further technical data and for instructions on installation and setup.
- Convotherm reserves the right of design improvement or modification, as warranted.
- There are numerous federal, national and local laws, regulations and standards. It is the responsibility of the owner and installer to observe these laws, regulations and standards (e.g. fire regulations and health and safety standards).
- Convotherm combi steamers are built to comply with the applicable standards for manufacturers.



9758225.01 ENG\_USA 10/14 © 2014 Manitowoc. Please note that the product is being continuously improved and that, as a result, these specifications are subject to change without notice.