

Combi oven

Convotherm maxx pro

easyDial



ු	£		101
		0C 30	4
8		:05	

Project
ltem
Quantity
FCSI section
Approval
Date

6.10

Gas

7 slide rails

- Injection/Spritzer
- Right-hinged door

Key Features

- Advanced Closed System+ (ACS+) cooking methods: Steam, combi-steam, hot air
- Advanced Closed System+ (ACS+) with extra functions:
 - Crisp&Tasty 5 moisture-removal settings
 - BakePro 5 levels of traditional baking
 - HumidityPro 5 humidity settings
 - Controllable fan 5 speed settings
- easyDial: all functions are set in one operating level
- Cleaning Management ConvoClean: Fully automatic cleaning system, optional single-dose dispensing
- HygieniCare
- TriColor indicator ring indicates the current operating status
- Steam generated by injecting water into the cooking chamber
- LED illumination for cooking chamber
- Triple-glazed right-hinged unit door

Standard features

- Cooking methods:
 - Steam (86-266°F) with guaranteed steam saturation
 - Combi-steam (86-482°F) with automatic humidity adjustment
 - Hot air (86-482°F) with optimized heat transfer
- easyDial user interface controls:
 - Convotherm-Dial (C-Dial) central control unit
 - Digital display
- Climate Management
- Advanced Closed System+ (ACS+), HumidityPro, Crisp&Tasty
 Quality Management
 - Airflow Management, BakePro, multi-point core temperature probe
- Production Management
 - 99 cooking profiles each containing up to 9 steps
 - HACCP data storage
 - USB port
 - Rethermalization function products are rethermalized at the highest level of quality
 - Preheat and cool down function

Standard features

- Cleaning Management ConvoClean: Fully automatic cleaning system, optional single-dose dispensing
- HygieniCare:
- Hygienic handles
- Design:
 - Triple-glazed right-hinged unit door with safety lock, sure-shut function, venting position, and LEDs for illuminating the cooking chamber
 - Steam generated by injecting water into the cooking chamber
 - Adjustable feet with adjustment range between 4 inches and 5 inches
 - Multi-point core temperature probe
 - Integrated recoil hand shower







Options

Accessories

C4eD 6.10 GS-N

Convotherm maxx pro easyDial



ŝ	Ê	<u>الار</u>	i©l
		0C 30	1
		05	

• 6.10

- 7 slide rails
- Gas
- Injection/Spritzer
- Right-hinged door

Key Features

- Advanced Closed System+ (ACS+) cooking methods: Steam, combi-steam, hot air
- Advanced Closed System+ (ACS+) with extra functions:
 - Crisp&Tasty 5 moisture-removal settings
 - BakePro 5 levels of traditional baking
 - HumidityPro 5 humidity settings
 - Controllable fan 5 speed settings
- easyDial: all functions are set in one operating level
- Cleaning Management ConvoClean: Fully automatic cleaning system, optional single-dose dispensing
- HygieniCare
- TriColor indicator ring indicates the current operating status
- Steam generated by injecting water into the cooking chamber
- LED illumination for cooking chamber
- Triple-glazed right-hinged unit door

Options

- Triple-glazed disappearing door more space and added safety (see page 3)
- Corrections package
- Ethernet port (LAN)
- Available in various voltages
- Sous-vide probe, external connection
- Core temperature probe, external connection (internal core probe standard)

Accessories

- ConvoLink HACCP and cooking-profile management PC software
- Signal Tower
- Racks
- Banquet system (optionally as a package or individually): Plate rack, mobile shelf rack, transport trolley, thermal cover
- Stacking stands
- Equipment stands in various sizes and designs

Accessories and services by partners

- Cleaning chemicals for the fully automatic ConvoClean+ cleaning system (multiple-dose and single-dose dispensing)
- Water filtration and reverse osmosis systems and replacement filters
- Installation services available details in AutoQuotes availability may vary by region
- Cooking, baking, and roasting cookware



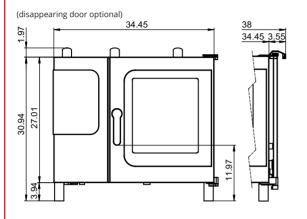
Dimensions

Weights

Connection points, bottom of unit

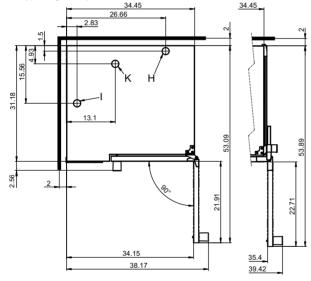
Views

Front view



View from above with wall clearances

(disappearing door optional)

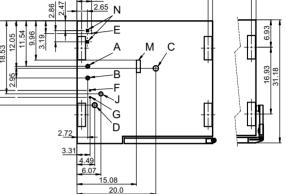


Installation requirements

Clearance from heat sources	min. 20 "
Recommended clearance for servicing on the left side of the unit	min. 20 "

The combi oven must be easily accessible on three sides in order to ensure accessibility for cleaning. Alternatively, use a 6" foot, available upon request.

(disappearing door optional) <u>34.45</u> 32.12 1.17 3.1 2.65 N 6.93 М С -B



- А Water connection (for water injection)
- В Water connection (for cleaning, recoil hand shower)
- С Drain connection (2" inner diameter)
- D Electrical connection
- Е Equipotential bonding
- F **Rinse-aid connection**
- G Cleaning-agent connection
- н Air vent (2" inner diameter)
- Dry air intake (2" inner diameter) I
- I Gas connection
- Κ Exhaust outlet (2" I.D.)
- Μ Safety overflow 3.2" x 1"
- Ν Ethernet connection RJ45 (optional)

Dimensions and weights

Dimensions including packaging		
Width x height x depth	44.1" x 41.3" x 37	.8"
Weight		
Net weight without options* / accessories	254	lbs
Packaging weight	55 l	bs
Safety clearances**		
Rear	2 "	
Right (right-hinged door)	2 "	
Right (disappearing door pushed back)	5 "	
Left (see installation requirements)	2 "	
Тор***	39"	

* Max. weight of options: 33 lbs.

** Required for the unit to work properly.

*** Depends on the type of exhaust system and the ceiling's characteristics.



Electrical specifications

Gas

Loading capacity

Max. number of food containers		
[Unit has 7slide rails; rail spacing 2.68" max.]		
Steam table pans (12"x20"x1")	7	
Steam table pans (12"x20"x2.5")	7	
Wire shelves, half size (13"x20")	7	
Sheet pans, half size (13"x18")	7	
Frying baskets, half size (12"x20")	7	
Plates (optional plate rack)	15	
Max. loading weight		
Per combi oven	66 lbs	
Per shelf level	33 lbs	

Electrical supply

C4eD 6.10 GS-N

120V 1PH 60Hz *	
Rated power consumption	0.6 kW
Rated current	7.5 A
Power supply wire gauge	14 AWG
Conductor insulation rating	194 °F / 90 °C

* Prepared for connection to an energy optimizing system.

The electrical power supply must be connected to a dedicated permanent supply line. Any ground fault circuit interrupters or residual current devices used must be rated for at least 20mA. Do not connect to residential GFCI outlets, as they will cause nuisance tripping on the device.

Gas specifications

Type of gas	Natural gas, propane
Gas connection	1/2" NPT
Flow pressure	
Natural gas	7" WC
Propane	11" WC
Heat output	For Natural gas, propane
Convection burner	37500 BTU/h



Water

Emissions

Water connection

Water supply	
Water supply	2 x 3/4" GHT-M garden hose adapter; Alternative, 2 hoses 1/2" inner diameter with one side 3/4" GHT-F to 3/4" BST. The unit is designed for a fixed connection to the water supply using a connecting hose with a minimum inner diameter of 1/2"
Flow pressure	22 - 87 psi / 1.5 - 6 bar
Drain	
Drain version	Naturally ventilated pipe to open pan or drain/channel
Drain version Type	
	pan or drain/channel

Water quality

Water connection A* for wa	ter injection
General requirements	Drinking water, typically treated water (install a water treatment system if necessary)
TDS	70 - 125 ppm
Hardness	70 - 125 ppm (4 - 7 gpg)
Water connection B* for cle	aning, recoil hand shower
General requirements	Drinking water, typically untreated water
TDS	70 - 360 ppm
Hardness	70 - 360 ppm (4 - 21 gpg)
Water connections A, B*	
pH value	6.5 - 8.5
Cl ⁻ (chloride)	max. 60 ppm
Cl ₂ (free chlorine)	max. 0.2 ppm
SO ₄ ²⁻ (sulfate)	max. 150 ppm
Fe (iron)	max. 0.1 ppm
SiO ₂ (silica)	max. 13 ppm
NH ₂ Cl (monochloramine)	max. 0.2 ppm
Temperature	max. 104°F / max. 40°C

* Please refer to the connection points diagram, p. 2.

NOTICE: The owner/operator/purchaser must ensure that the water quality requirements are met. Otherwise the unit warranty is void.

Water consumption

Water connection A*		
Average consumption for cooking	0.6 gph	
Max. water throughput	0.2 gpm	
Water connections A, B		
Average consumption for cooking**	0.9 gph	
Max. water throughput	4.0 gpm	

* Values intended as guide for specifying the water treatment system.

** Incl. water required for cooling the wastewater.

NOTICE: See connection positions diagram, p. 2.

Emissions

Heat loss	
Latent	2000 BTU/h
Sensible	3300 BTU/h
Drain temperature	max. 140°F / 60°C
Decibel rating	max. 70 dBA



ACCESSORIES

(For more detailed information, please refer to the Accessories brochure.)

Stacking kit

Combinations allowed	6.10 on 6.10 6.10 on 10.10
If combining two gas units	
Select the "stacking kit for Convotherm 4 gas units"	
If combining one electrical unit and one gas unit in a stacking kit	
Select the "stacking kit for Convotherm 4 electrical units" if:	
Bottom combi oven	EB/ES
Top combi oven	GB/GS
Select the "stacking kit for Convotherm 4 gas units" if:	
Bottom combi oven	GB/GS
Top combi oven	EB/ES

Equipment stand

Standard support surface height 26.38"

