

Combi oven

Project Item Quantity FCSI section Date_

Convotherm maxx pro easyTouch

6.10

7 slide rails

- Gas
- Boiler
- Right-hinged door





Key Features

- Advanced Closed System+ (ACS+) cooking methods: Steam, combi-steam, hot air
- Advanced Closed System+ (ACS+) with extra functions:
 - Crisp&Tasty 5 moisture-removal settings
 - BakePro 5 levels of traditional baking
 - HumidityPro 5 humidity settings
 - Controllable fan 5 speed settings
- easyTouch 10" TFT high-resolution glass touch display (capacitive)
- ConvoClean+ fully automatic cleaning system with eco, regular and express modes - with optional single-dose dispensing
- HygieniCare
- WiFi and Ethernet port (LAN)
- TriColor indicator ring indicates the current operating status
- Steam generated by high-performance boiler outside the cooking chamber
- LED illumination for cooking chamber
- Triple-glazed right-hinged unit door

Standard features

- Cooking methods:
 - Steam (86-266°F) with guaranteed steam saturation
 - Combi-steam (86-482°F) with automatic humidity adjustment
 - O Hot air (86-482°F) with optimized heat transfer
- easyTouch user interface controls:
 - 10" TFT high-resolution glass touch display (capacitive)
 - Smooth-action, quick-reacting scrolling function
- Climate Management
 - Advanced Closed System+ (ACS+), HumidityPro, Crisp&Tasty
- **Quality Management**
 - Airflow Management, BakePro, multi-point core temperature probe, preheat and cool-down function
- **Production Management**
 - Automatic cooking with Press&Go with up to 399 profiles
 - Integrated cookbook with 7 different categories
 - TrayTimer load management for different products simultaneously
 - TrayView load management for automatic cooking of different products using Press&Go
 - Favorites management
 - 0 HACCP data storage
 - USB port
 - ecoCooking energy saving function
 - LT cooking (low-temperature cooking) / Delta-T cooking
 - Cook&Hold cooking and keeping food warm in a single
 - Auto Start
 - Rethermalization+: versatile multi-mode rethermalization function

Standard features

- Cleaning Management:
 - ConvoClean+: Fully automatic cleaning system
 - Quick access to individually created and stored cleaning
 - Cleaning Scheduler
- HygieniCare:
 - Hygienic Steam Function
 - Hygienic handles
 - SteamDisinfect
- - Triple-glazed right-hinged unit door with safety lock, sure-shut function, venting position, and LEDs for illuminating the cooking chamber
 - Steam generated by boiler
 - Adjustable feet with adjustment range between 4 inches and 5
 - Multi-point core temperature probe
 - Integrated recoil hand shower









Options

Accessories

Convotherm maxx pro easyTouch

6.10

7 slide rails

- Gas
- Boiler
- Right-hinged door





Key Features

- Advanced Closed System+ (ACS+) cooking methods: Steam, combi-steam, hot air
- Advanced Closed System+ (ACS+) with extra functions:
 - Crisp&Tasty 5 moisture-removal settings
 - BakePro 5 levels of traditional baking
 - HumidityPro 5 humidity settings
 - Controllable fan 5 speed settings
- easyTouch 10" TFT high-resolution glass touch display (capacitive)
- ConvoClean+ fully automatic cleaning system with eco, regular and express modes – with optional single-dose dispensing
- HygieniCare
- WiFi and Ethernet port (LAN)
- TriColor indicator ring indicates the current operating status
- Steam generated by high-performance boiler outside the cooking chamber
- LED illumination for cooking chamber
- Triple-glazed right-hinged unit door

Options

- Triple-glazed disappearing door more space and added safety (see page 3)
- Quality Management:
 - ConvoSmoke built in food-smoking (HotSmoke)
 - ConvoGrill with grease management function
- Steam and vapor removal built-in condenser
- Corrections package
- Available in various voltages
- Sous-vide probe, external connection
- Core temperature probe, external connection (internal core probe standard)

Accessories

- KitchenConnect® (WiFi/LAN), network solution from Welbilt for updating and monitoring appliances from anywhere
- Signal Tower
- Racks
- Banquet system (optionally as a package or individually): Plate rack, mobile shelf rack, transport trolley, thermal cover
- Stacking stands
- Equipment stands in various sizes and designs

Accessories and services by partners

- Cleaning chemicals for the fully automatic ConvoClean+ cleaning system (multiple-dose and single-dose dispensing)
- Water filtration and reverse osmosis systems and replacement filters
- Installation services available details in AutoQuotes availability may vary by region
- Cooking, baking, and roasting cookware

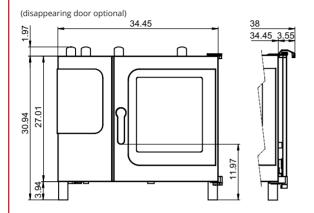


Dimensions

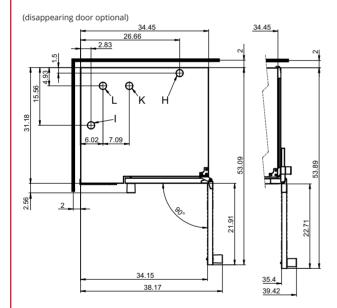
Weights

Views

Front view



View from above with wall clearances

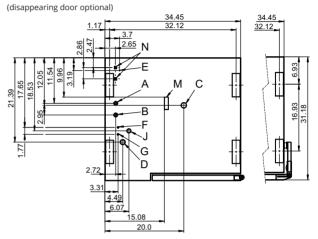


Installation requirements

Clearance from heat sources	min. 20 "
Recommended clearance for servicing on the left side of the unit	min. 20 "

The combi oven must be easily accessible on three sides in order to ensure accessibility for cleaning. Alternatively, use a 6" foot, available upon request.

Connection points, bottom of unit



- A Water connection (for boiler)
- B Water connection (for cleaning, recoil hand shower)
- C Drain connection (2" I. D.)
- D Electrical connection
- E Equipotential bonding
- F Rinse-aid connection
- G Cleaning-agent connection
- H Air vent (2" I. D.)
- I Dry air intake (2" I. D.)
- J Gas connection
- K Convection burner exhaust outlet (2" I.D.)
- L Boiler burner exhaust outlet (2" I.D.)
- M Safety overflow 3.2" x 1"
- N Ethernet connection RJ45

Dimensions and weights

Dimensions including packaging	
Width x height x depth	44.1" x 41.3" x 37.8"
Weight	
Net weight without options* / accessories	298 lbs
Packaging weight	55 lbs
Safety clearances**	
Rear	2 "
Right (right-hinged door)	2 "
Right (disappearing door pushed back)	5 "
Left (see installation requirements)	2 "
Top***	39"

- * Max. weight of options: 33 lbs.
- ** Required for the unit to work properly.
- *** Depends on the type of exhaust system and the ceiling's characteristics.



Capacity

Electrical specifications

Gas

Loading capacity

Max. number of food containers	
[Unit has 7slide rails; rail spacing 2.68" max.]	
Steam table pans (12"x20"x1")	7
Steam table pans (12"x20"x2.5")	7
Wire shelves, half size (13"x20")	7
Sheet pans, half size (13"x18")	7
Frying baskets, half size (12"x20")	7
Plates (optional plate rack)	15
Max. loading weight	
Per combi oven	66 lbs
Per shelf level	33 lbs

Gas specifications

Type of gas	Natural gas, propane
Gas connection	1/2" NPT
Flow pressure	
Natural gas	7" WC
Propane	11" WC
Heat output	For Natural gas, propane
Heat output Convection burner	For Natural gas, propane 37500 BTU/h

NOTICE: Only one burner comes on at a time.

Electrical supply

120V 1PH 60Hz *	
Rated power consumption	0.6 kW
Rated current	7.5 A
Power supply wire gauge	14 AWG
Conductor insulation rating	194 °F / 90 °C

^{*} Prepared for connection to an energy optimizing system.

The electrical power supply must be connected to a dedicated permanent supply line. Any ground fault circuit interrupters or residual current devices used must be rated for at least 20mA. Do not connect to residential GFCI outlets, as they will cause nuisance tripping on the device.



Water

Emissions

Water connection

Water supply

Water supply 2 x 3/4" GHT-M garden hose

adapter; Alternative, 2 hoses 1/2" inner diameter with one side 3/4"

GHT-F to 3/4" BST.

The unit is designed for a fixed connection to the water supply using a connecting hose with a minimum inner diameter of 1/2"

Flow pressure 22 - 87 psi / 1.5 - 6 bar

Drain

Drain version Naturally ventilated pipe to open

pan or drain/channel

Type 2" inner diameter Slope for drainpipe min. 3.5% (2°)

Water quality

Water connection A* for boiler,

Water connection B* for cleaning, recoil hand shower

General requirements Drinking water, typically untreated

water

TDS 70 - 360 ppm

Hardness** 70 - 360 ppm (4 - 21 gpg)

pH value 6.5 - 8.5 Cl- (chloride) max. 60 ppm Cl₂ (free chlorine) max. 0.2 ppm SO₄²⁻ (sulfate) max. 150 ppm Fe (iron) max. 0.1 ppm SiO₂ (silica) max. 13 ppm NH₂Cl (monochloramine) max. 0.2 ppm max. 104°F / max. 40°C Temperature

Water consumption

Water connections A, B

Average consumption for cooking** 0.8 gph

Max. water throughput 4.0 gpm

NOTICE: See connection positions diagram, p. 2.

Emissions

Heat loss

Latent 2000 BTU/h Sensible 3300 BTU/h

Drain temperature max. 140°F / 60°C

Decibel rating max. 70 dBA

^{*} Please refer to the connection points diagram, p. 2.

^{**} Even if the limits are adhered to, deposits of minerals that do not cause hardness may occur in certain cases. Any measures used to prevent this must be clarified with Technical Support.

^{**} Incl. water required for cooling the wastewater.

Accessories



ACCESSORIES

(For more detailed information, please refer to the Accessories brochure.)

Stacking kit

Combinations allowed 6.10 on 6.10 6.10 on 10.10

If combining two gas units

Select the "stacking kit for Convotherm 4 gas units"

If combining one electrical unit and one gas unit in a stacking kit $% \left(1\right) =\left(1\right) \left(1\right)$

Select the "stacking kit for Convotherm 4 electrical units" if:

Bottom combi oven EB/ES
Top combi oven GB/GS

Select the "stacking kit for Convotherm 4 gas units" if:

Bottom combi oven GB/GS
Top combi oven EB/ES

Equipment stand

Standard support surface height 26.38"



www.convotherm.com