



FOOD EQUPIMENT

SERVING THE FOOD INDUSTRY SINCE 1951

12 L DOUBLE SLUSH MACHINE

Items: 47082 | Model: DI-CN-0024-X



COOL DOWN WITH A REFRESHING SLUSHIE

What is better than serving an icy slushie on a hot summer day? With Omcan's efficient and reliable double slush machine, you can make the perfectly chilled slushie at all times. It is perfect for any size business.



















FOOD EQUIPMENT DOUBLE SLUSH MACHINE

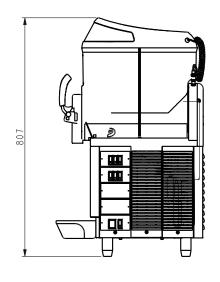


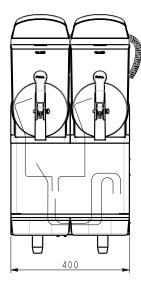
TECHNICAL SPECIFICATIONS

Item	47082
Model	DI-CN-0024-X
Power	580 W
Electrical	115V / 60Hz / 1Ph
Capacity	12 L (x2) 3.2 Gallons
Temperature	-2°C 28.4°F
Refrigerant	R404A
Current	5.5 Amps
Weight	101.4 lbs 46 kg
Gross Weight	119.1 lbs 54 kg
Dimensions (WDH)	15.7" x 19.6" x 31.8" 400 x 497 x 807 mm
Gross Dimensions	19.3" x 22.4" x 34.3" 490 x 570 x 870 mm



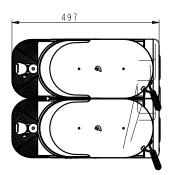
TECHNICAL DRAWINGS & DIMENSIONS





FEATURES:

- Front made from stainless steel, with illuminated top lenses
- Total of 24L capacity, each bowl capacity is 12L
- On/off switch for refrigeration,
- Rotating auger, independently controlled
- Adjustable thermostat to change from slushy to chilled drink mode



OMCAN INC.

Telephone: 1-800-465-0234 Fax: (905) 607-0234 Email: sales@omcan.com Website: www.omcan.com





Follow us to keep up to date with the latest news and offers









2017F&OF

^{*}measurements in diagrams are in mm